CRLC SERIES COMMERCIAL INDOOR LIGHTING



CRLC4-40W-MCTP-S-D CRLC4-40W-MCTP-S-D-WH

4" LED COMMERCIAL SQUARE & OPEN RECESSED LIGHT

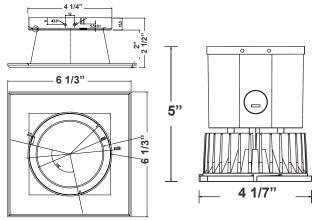




Ideal for hotel, offices, retail outlets, restaurant, parking garages, conference room, education facilities and more.

Customer Name: Project Name:





7 1/2"(H) X 6 1/3" (W)

-eatures

- 4" Haze & White Finish TRIM
- MCTP: The switch is on the light engine
- Mounting Options: Recessed

- 5-Year Warranty
- Lifespan: 50,000 hrs.

Technical Specifications

Electrical:

Voltage: 120-277V AC 50/60Hz

Wattage: 27W/34W/40W Power factor: >0.90

Efficacy: 80 LPW

Mechanical:

- 4" Haze & White Finish TRIM
- Mounting Options: Recessed
- Temperature Rating: Designed to operate in temperatures 113°F
- No IC-Rated
- Suitable for Damp Locations
- 5-Year Warranty

Lighting:

- MCTP: The switch is on the light engine
- Dimming: 0~10V Dimmable
- Total lumens: 3200LM Max.
- Color temperature: 3000K/3500K/4000K
- Color rendering index: >80
- Lifespan: 50,000 hrs.

Applications:

Ideal for hotel, offices, retail outlets, restaurant, parking garages, conference room, education facilities and more.

Other Models:

- 40W | 3200LM | CRLC4-40W-MCTP-SA-D
- 40W | 3200LM | CRLC4-40W-MCTP-SA-D-WH



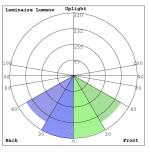


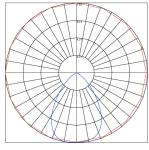






Photometrics: CRLC4-40W-MCTP-S-D





25 20 15 10 10 2fc 1fc 0.5fc 0.1fc 0.1fc

BUG Rating: B1-U1-G0

20W 5000K, Area 25" x 25' Mounting Height: 9'

Other Views:





CRLC-EGN-40W-MCTP-D



+

. 0

CRLC-TRM-4S



CRLC4-40W-MCTP-S-D

White



CRLC-EGN-40W-MCTP-D



CRLC-TRM-4S-WH



CRLC4-40W-MCTP-SA-D-WH

Performance Table: CRLC4-40W-MCTP-S-D

MODEL NO.	Wattage	Voltage	Lumens	Color Temp.	BUG Rating	LPW
CRLC4-40W-MCTP-S-D	27W	120-277V	2160LM	3000K 3500K 4000K	B1-U1-G0	80
CRLC4-40W-MCTP-S-D-WH	34W		2720LM			
	40W		3200LM			

Sample Ordering

Model Watt Color Temp.Shape Dimming Housing

CRLC4 = 20W = MCTP = S = D = Blank

Blank WH = WHITE

Accessory:



SSL-346-RIBH

Accessory:

Blank = No Option For Accessories SSL-346-RIBH = 3",4",6" (ADJUSTABLE)SQUARE GALVANIZED PLATE WITH BAR HANGERS

Factory-Installed Option:

Blank = No Option For Accessories
OPT-EM-HB1EXT = EXTERNAL EMERGENCY BACK UP BATTERY

Factory-Installed Option:



EXTERNAL EMERGENCY
BACK UP BATTERY





